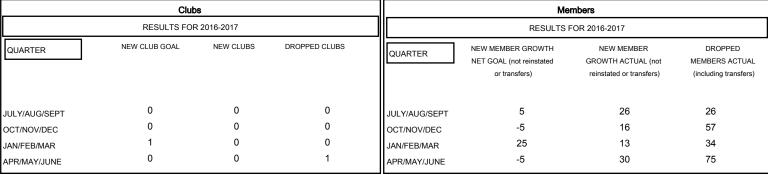


MONTHLY MEMBERSHIP PROGRESS REPORT

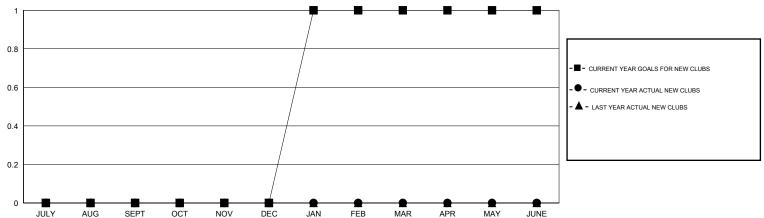
District 105SE

Results as of: 6/30/2017

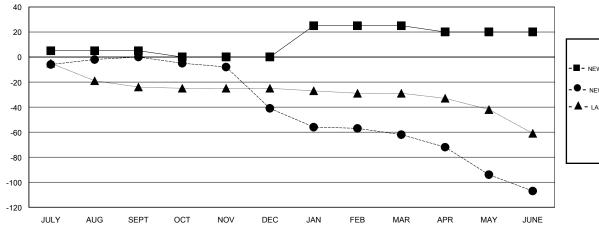




GOALS AND ACTUAL NEW CLUBS CUMULATIVE



GOALS AND ACTUAL MEMBERS CUMULATIVE



- ■ - N	IEW MEMBER GROWTH NET GOAL
- • - 1	NEW MEMBER GROWTH ACTUAL
- 🛦 -	LAST YEAR MEMBERSHIP ACTUAL

DROPPED CLUBS: 1	
DROPPED MEMBERS	
DECEASED	25
CLUB CANCELLED OTHER	167
TOTAL	192

34 CLUBS OF 64 ADDED 1 OR MORE NEW MEMBERS	GENDER DISTRIBUTION		
	MALE FEMALE	1,079 (73.20%) 395 (26.80%)	
	FEWALE	000 (20.00 %)	
CLICK HERE FOR CUMULATIVE	TOTAL FAMILY UNIT MEMBERS		186
MEMBERSHIP DATA		N/NO 1141 F	02

DUES

FAMILY MEMBERS PAYING HALF

93